# Logo Guideline



### The Icinga Logo



# The Icinga Logo

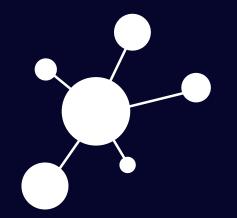
Our logo represents simplicity, scalability, reliability, and unlimited possibility: values that we uphold highly as a company.

These guidelines are here to help ensure that your use of the Icinga logo is consistent with the way Icinga presents itself.

Primary Logo – Our standard horizontal logo is our official logotype, consisting of the icon and our wordmark. Please use this logo in your materials.



#### The Icon



Use the icon only when "Icinga" has been well established elsewhere on the page or in the design. When in doubt, use the full logotype.

#### Minimal Size



Here's the recommended minimum size at which the logo may be reproduced. For legibility reasons, we ask that you stick to these dimensions. Print: 1.25 inch width Screen: 120 pixel width



Print: 0.5 inch width Screen: 50 pixel width

#### Logo Color



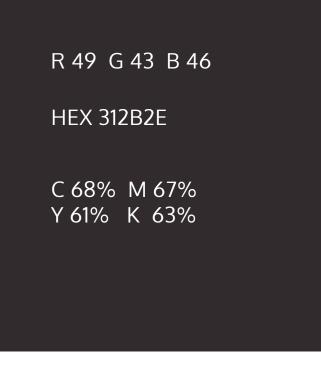
R 255 G 255 B 255

HEX FFFFF

C 0% M 0% Y 0% K 0% As Icinga is simple and clear, we want it to stand out clearly. Here are the color values you can use for both web and print for a dark background.

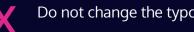


Here are the color values you can use for both web and print for a white background.



## Logo DON'Ts





Do not change the typography.

Do not make the logo more than one color.

А

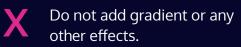


color.

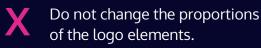
Do not change the standard

Do not rotate the icon.









FICINGA

Do not change to outline only.

